

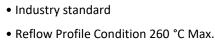
SPECIFICATION SHEET

SPECIFICATION SHEET NO.	N0916- YV32K76800S001
DATE	Sept. 16, 2021
REVISION	AO
DESCRIPITION	KHz SMD Crystals, L1.6*W1.0*H0.5mm, 2 Pads, CCMV series
	32.76800KHz, +/-20ppm, CL 12.5pF
	Operating Temp. Range -40°C ~+85°C, ESR 90 Kohm Max.
	Reflow Profile Condition 260 °C Max.
	Tape/Reel, 5000pcs/Reel,
	RoHS/RoHS III compliant
CUSTOMER	
CUSTOMER PART NUMBER	
CROSS REF. PART NUMBER	
ORIGINAL PART NUMBER	TGS CCMV 32K768A20-12.5-40-90TLF
PART CODE	YV32K76800S001

VENDOR APPROVE			
Issued/Checked/Approved	Mandy	Ruby Zhang	Jack Zhang To N * *
DATE: Sept. 16, 2021			

DATE:

CUSTOMER APPROVE



MAIN FEATURE

- Cross more competitors part
- RoHS/RoHS III compliant

APPLICATION

Small communications devices and more

• SMD Package, CCMVSeries, L1.6*W1.0*H0.5mm, 2 Pads

PART CODE GUIDE

YV	32K76800	S	001
1	2	3	4

1) YV: Part family Code for KHz SMD Crystal, Dimension L1.6*W1.0*H0.5mm, 2 Pads, CCMV series

2) 32K76800: Frequency range code for 32.76800KHz

3) S: SMD type, Package Tape/Reel, 5000pcs/Reel

4) 001: Specification code for original part No.: TGS CCMV 32K768A20-12.5-40-90TLF

www.NextGenComponent.com





PART CODE: YV32K76800S001

KHZ SMD CRYSTALS CCMV SERIES 1610 TYPE






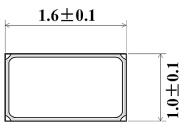
KHZ SMD CRYSTALS CCMV SERIES 1610 TYPE

DIMENSION (Unit: mm)

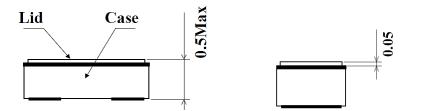
Image for reference

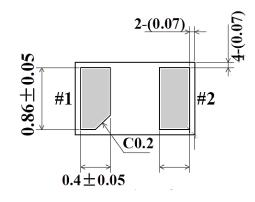




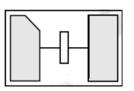


Marking Internal Control Code





Internal Connection for reference

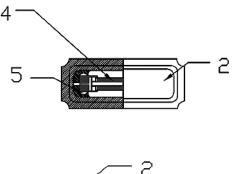


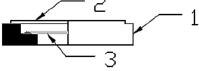
<Top View>



KHZ SMD CRYSTALS CCMV SERIES 1610 TYPE

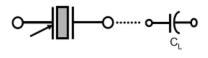
PRODUCT STRUCTURE

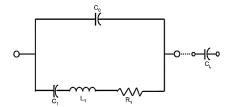




ltem No.	Component Name	Material Name
1	Crystal Case	Ceramic (A1203)
2	Crystal Cover/Lid	KV (Fe/Co/Ni)
3	Crystal Chip/Blank	SiO2
4	Electrode	Au, Ag
5	Adhesive	Resin, Ag

EQUIVALENT CIRCUIT





NOTES BEFORE USE

Ultrasonic Cleaning:

General cleaning solutions or ultrasonic cleaning method may be used to clean our products. However, under certain circumstances, ultrasonic cleaning machine could generate resonance at the oscillation frequency of our products and thus deteriorate the electrical characteristics in device and even damage the overall structure of device. Therefore, verification test is recommended before cleaning.

Ultrasonic Welding

Avoid mounting and processing by Ultrasonic welding this method has a possibility of an excessive vibration spreading inside the crystal products and become the cause of characteristic deterioration and not oscillating.

Storage Temperature Description

Storage Temperature is only for the product itself, the temperature for the packing material is 5~40°C Recommended Conditions for Manual Welding Max. Temperature: 350±10°C, Time: 3 sec Max., Re-solder time: twice Max.



KHZ SMD CRYSTALS CCMV SERIES 1610 TYPE

ELECTRICAL PARAMETERS

Parameter		Part No. Symbol	Units	Value			Condition
		Symbol		Min.	Typical	Max.	
Original	Manufacturer	TGS		TGS	Crystals		
Holder 1	Гуре	CCMV	KHz SME) Crystal, L1.6	5*W1.0*H0.5mm	n, 2 Pads	
Frequer	icy Range	32K768	KHz		32.76800		
Mode o	fOscillation	А			AT Fundament	al	
Frequer	icy Tolerance	20	ppm	-20		+20	@25°C
Load Ca	pacitance	-12.5	pF		12.5		
Frequer Coefficio	ncy/Temp ent		ppm/°C²	-0.04	-0.03	-0.02	
Operati Temper		-40	°C	-40		+85	
Storage	Temperance		°C	-55		+125	
	ent Series nce (ESR)	-90	ΚΩ			90	Ref to 25°C
Drive Le	vel		μW		0.1	0.5	
Shunt C (C0)	apacitance		Pf		1.4	7.0	
Dynami (C1)	c Capacitance		fF		6.0		
Turnove	er Temp		°C	+20	+25	+30	
Quality	Factor				10,000		
Capacita	ance Ratio				450		
Aging			ppm/year			±3	@1 st year 25+/-3°C
Insulatio	on Resistance		ΜΩ	500			@100VDC ± 15VDC
Package		Т	Tape/Reel, 5000pcs/Reel				
	RoHS Status	LF		RoHS III compliant			
Other	Add Value		N/A 2 letters or digits; Blank: N/A				
	Special Code <mark>*</mark>						

Note: 1) Original Part Number: TGS CCMV 32K768A20-12.5-40-90T LF

2) * Internal Control Code- 2 letter or digits; Blank: N/A





KHZ SMD CRYSTALS CCMV SERIES 1610 TYPE

RELIABILITY

Test Items	Test Method And Conditions	Test Standard
High Temperature High Humidity Storage	Temperature: 60°C ± 2 °C Relative Humidity: 90%~95% RH For Time: 500 ± 12 Hours	A, C, D, G
High Temperature Storage	Temperature: 125°C ± 2°C Time: 1000±12 Hours.	B, C, G
Low Temperature Storage	Temperature: -40°C ± 2°C Time: 500 ± 12 Hours.	A, C, G
Temperature Cycle	The crystal unit shall be subjected to 100 successive change of temperature cycles. $+25\pm2^{\circ}C$ $-40+0/-6^{\circ}C$ $30\pm3min$ $3min. max.$ $1 Cycle$	A, C, G
Solderability	The solder pot temperature is 260±5°C , dwell time 2±0.6sec	F
Drop Test	Height: 180 cm; Dropped Cycle: 3 cycles; Drop it on to a concrete board for 6 Directions (X,Y,Z), that should be 1 cycle	В, С
Vibration	Frequency Range: 10Hz ~ 55Hz Amplitude: 1.5mm±15%; Sweep time: 2~3 Minutes, 2 Hours in each direction, total 6 Hours	Α, C
Leakage Test	Helium Bombing 5.0 ~5.5 Kgf/cm ² ; for 2 hours	E



KHZ SMD CRYSTALS CCMV SERIES 1610 TYPE

RELIABILITY

Test Items	Test Method And Conditions	Test Standard
Terminal Strength	Shall be pressurized at a speed of approx. 0.5mm/sec. in the direction indicated by the arrow unit the bending width reaches 3mm and held for 5 sec.	В, С
Sticking Tendency	A R0.5 Jig shall be used to apply a 10N dead load in the direction indicated by the arrow to the element and retain it for 10 sec.	B, C
Element Assembly Strength	A R0.5 Jig shall be used to apply a 10N dead load in the direction indicated by the arrow to the element and retain it for 10 sec.	B, C

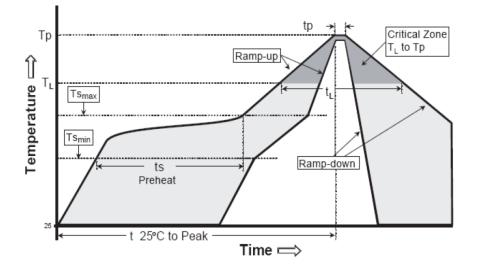
TEST STANDARD

Test Standard Symbol	Specification	Value
А	Frequency Change permitted	∆F≤10ppm
В	Frequency Change permitted	∆F≤20ppm
с	Equivalent Series Resistance Change Permitted	ΔCI≤5KΩ or 20%
D	Insulation Resistance	>500 MΩ
E	Leak Rate Less than <1*1E-9 Pa • m³/	
F	A new uniform coating of solder shall cover a Min 95% of the crystal surface	
G	Then 25 ± 2°C over 2 hours before Testing	



KHZ SMD CRYSTALS CCMV SERIES 1610 TYPE

SUGGESTED REFLOW PROFILE (For Reference No. JEDEC J-STD-020D)



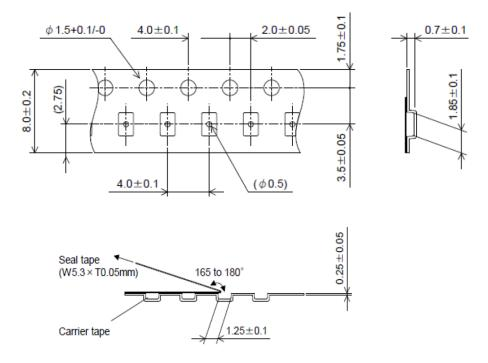
Profile Feature		Pb-Free Assembly
Average Ramp-up Rate (Ts Max to Tp)		3°C/second Max
Preheat	Temperature Min (Ts Min.)	150°C
	Temperature Max (Ts Max.)	200°C
	Time (ts Min. to ts Max.)	60 ~ 120 seconds
Time maintained above	Temperature (TL)	217°C
	Time (tL)	60 ~ 150 seconds
Peak/Classification	Temperature (Tp)	260 +/-5°C
Time within 5°C of a	actual Peak Temperature (tp)	20 ~ 40 seconds
Ramp-down rate		6 °C /Second Max.
Time 25 $^\circ\!\mathrm{C}$ to Peak Temperature		8 minutes Max.
Suggest reflow times		3 Times Max.



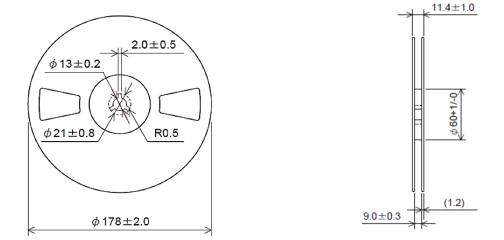
KHZ SMD CRYSTALS CCMV SERIES 1610 TYPE

TAPE (Unit: mm)

All Devices are packed in accordance with EIA standard RS-481-2 and specifications, 3000pcs/Reel



REEL 5000pcs/Reel (Unit: mm)



DISCLAIMER

NextGen Components, Inc. reserves the right to make changes to the product(s) and or information contained herein without notice. No liability is assumed as a result of their use or application. No rights under any patent accompany the sale of any such product(s) or information.